

## Strauss

61 FOOT LOT • 6101

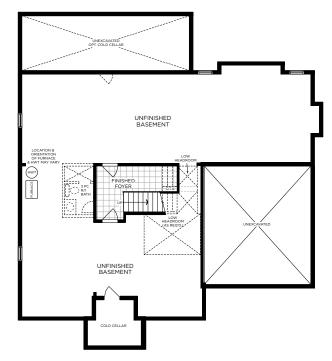
ELEVATION A 3728 SQ. FT. • ELEVATION B 3728 SQ. FT. • ELEVATION C 3727 SQ. FT. • FINISHED BASEMENT 100 SQ. FT.



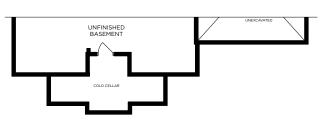




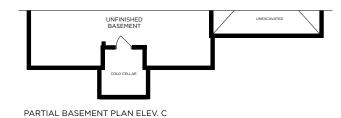








PARTIAL BASEMENT PLAN ELEV. B



LOGGIA
30'0" x 10'0"

DOWNS SLOER

PANNEL SLOER

POTE IS

SET USEN COUNTER

BREAKFAST

20'0" x 15'0" (16'6")

SERVICEN

DOWN 15'0" x 15'0"

SERVICEN

SERVICEN

DOWN 15'0" x 15'0"

SERVICEN

SERVICEN

SERVICEN

DOWN 15'0" x 15'0"

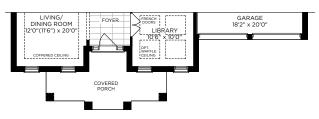
SERVICEN

DOWN 15'0" x 15'0"

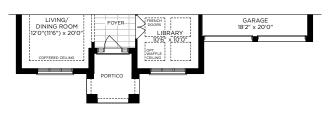
SERVICEN

SE

GROUND FLOOR PLAN ELEV. A



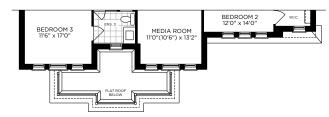
PARTIAL GROUND FLOOR PLAN ELEV. B



PARTIAL GROUND FLOOR PLAN ELEV. C



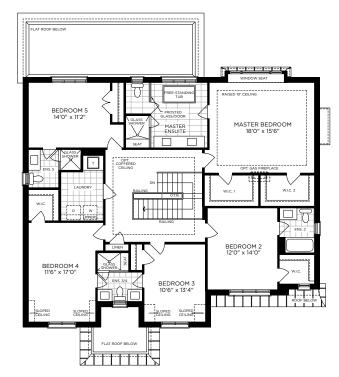
SECOND FLOOR PLAN ELEV. A



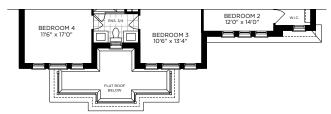
PARTIAL SECOND FLOOR PLAN ELEV. B



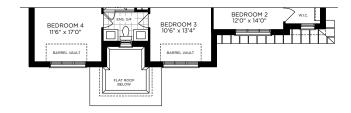
PARTIAL SECOND FLOOR PLAN ELEV. C



OPTIONAL SECOND FLOOR PLAN ELEV. A



PARTIAL OPT. SECOND FLOOR PLAN ELEV. B



PARTIAL OPT. SECOND FLOOR PLAN ELEV. C

Builder reserves the right to substitute materials for equal or better quality. Prices, any lot premiums, features and any applicable incentives referred to are subject to change without notice. Lot sizes, square footages and room dimensions are approximate and are subject to change without notice. Please refer to Schedule 'B' and 'C' of the agreement of purchase and sale for full details. Illustrations and photographs included may be upgrade features and/or Artist's concept. Allegro. 02/2018. E. & O.E.

